




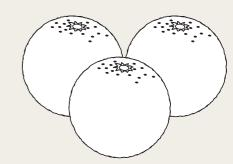
## NA6 Groups of 3


Circle and colour groups of 3. Trace the number.




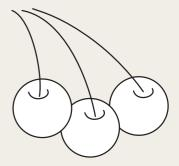













Trace the number. Start at the dot. Finish the row.



## NA7 Fruit face count




Use Cut-outs or stickers to create your own fruit and vegetable face on a paper plate. Show and tell how many you used.

iMaths Foundation Student Book



## MGI3 Budgies in a row – smallest to biggest

Colour, cut and paste the budgies, from smallest to biggest, to card or a twig.





## **SP4** Favourite playtime activity

Tick the activity that is the favourite.

How many children liked it the most?



Circle the least favourite activity.

Draw your favourite playtime activity.



| Favourite playtime activities |  |  |  |
|-------------------------------|--|--|--|
|                               |  |  |  |
|                               |  |  |  |
|                               |  |  |  |